





New House Farm





Come home to Hatton

Introducing New House Farm from Eccleston Homes, a brand new selection of A-rated homes designed in a rural farmhouse style.

Situated in the heart of the peaceful village of Hatton, close to Moore Nature Reserve, New House Farm allows a range of home buyers to step into country living whilst staying in easy reach of two of the UK's biggest cities.







New House Farm has been designed with sustainability in mind. Thanks to a range of green features, inside and out, they are all Predicted Energy Assessments of A–Rated.

On the outside we've made building fabric enhancements, triple glazed the windows and added solar panels.

Inside you'll find waste water heat recovery, zoned central heating and increased insulation, while all the appliances are rated A for energy efficiency.

The end result is a home that gives you a lower carbon footprint and helps lower the cost of your energy bills.

Peace personified

It's not just welcoming and comfortable for you though. We've made sure local wildlife can settle around New House Farm just as easily, with a wildlife corridor and informal open space that will encourage birds, butterflies and bees. New House Farm is definitely a place where everyone and everything can flourish.

You really are spoilt for choice when it comes to local walks from Hatton, with destinations including Daresbury Firs and Bridgewater Canal both on the doorstep.

The highlight of the immediate area's green space is Moore Nature Reserve. The 200 acres of meadows, woods, lakes and ponds is open 365 days a year, and gives you a chance to spot a diverse range of animals, plants, and birds.

There's a whole network of paths and bird hides to explore, with the chance to spot five species of British owl and three species of woodpecker among many others.





Everything where you need it



Hatton is a leafy escape from the world, welcoming new residents and day trippers alike to enjoy its walks and wildlife, but it's supported with the essential amenities and local connections you'll rely on too. For anything you can't find at The Hollies Farm Shop and café on Northwich Road, just pop along to one of the big brand supermarkets in nearby Stockton Heath.

There are lots of local events in the calendar for all appetites, from Cheshire Steam Fair to Hatton Show and the famous Creamfields Festival weekend.

Young families have a choice of well-regarded nurseries, primary schools,

and secondary schools too. Nearby Kids Planet Nursery in Stretton and Stepping Stones in Stockton Heath, are both rated Outstanding. Daresbury Primary School is on the doorstep, whilst Moore Primary School, and Bridgewater High in Appleton are easy to access. Stretton Medical Centre on Hatton Lane is just three minutes from New House Farm.


Hatton is five minutes from the endlessly popular Walton Hall Gardens, with its petting zoo, playground and café for families to enjoy. A number of other playgrounds can also be found within a three-mile radius of New House Farm.

Places to go, people to see

Hatton and its surrounds have plenty to keep bodies active all year round. Broomfields Leisure Centre in Appleton offers a swimming pool, gym and football pitches, with group classes and personal trainers on hand to help you achieve your fitness goals.

A little further north is Victoria Park Skatepark, which boasts floodlights to keep everyone moving even in the evenings and winter months. There are also local bowling greens and Warrington Golf Club in Appleton Thorn when you fancy a round. Busy minds will find all sorts going on in Warrington, like shopping, leisure, and other activities. So whether you want to watch a film, cheer on some local sporting heroes, or have an adventure at Gullivers' World, there's something for everyone.





BIG CITIES, SMALL JOURNEYS

Hatton's location south of Warrington is ideal for commuters and explorers alike. Being on the cusp of the Manchester Ship Canal and River Mersey means it has seen plenty of to and fro over the centuries, though these days it's the M56 that does the job. Hatton is extremely handy for the motorway, connecting you with Liverpool and Wales to the West and Manchester to the East. Hatton is also very conveniently located an equal distance from two major airports, with both Manchester Airport and Liverpool Airport just 16 miles away.

Getting about by public transport is nice and easy too. Regular buses will get you in and out of Warrington in around 20 minutes, while Runcorn Station and Warrington Bank Quay Station/Central Station are all handy, the latter offering a connection to London in as little as 2 hours 40 mins.

PLENTY TO NOURISH

Feeling peckish? Stockton Heath just north of Hatton is a definite destination for small eats, big get togethers, and casual drinks. With Ego Mediterranean and Rudy's Pizza both on Walton Road, Piccolino on London Road, and Bavette Steak House there are a wide range of independent and international eateries to choose from.

Want to stay local? No problem. Hatton Arms on the doorstep serves food and a wide range of cask ales and other tipples to wet your whistle. And you can walk or drive to The Partridge, Ring O' Bells, or The Stretton Fox which are all within three miles.

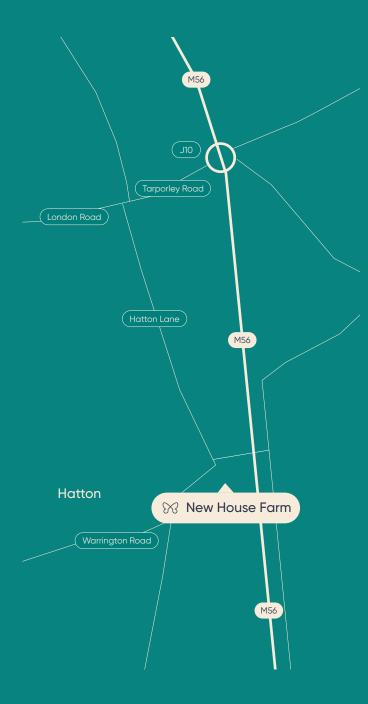
How to find us

Hatton Lane, Hatton, Warrington, WA4 4DA

What3words///retire.nest.flute

DIRECTIONS FROM J10, M56

- At the roundabout follow the signs towards Warrington onto Tarporley Road.
- Turn left onto Hatton Lane.
- Proceed along Hatton Lane towards the Hatton Arms.
- New House Farm is located on the left after Pillmoss Lane.



Book your appointment today

01925 939059

salesnewhousefarm@ecclestonhomes.co.uk ecclestonhomes.co.uk

The Edenfield & Tarleton

THE EDENFIELD







2 BEDROOM MID-MEWS & 3 BEDROOM END-MEWS HOMES

Two bedroom mid-mews home and three bedroom end mews home, both with open plan kitchen and living room with feature French doors leading to a rear garden. Downstairs WC and storage room. Bedrooms and family bathroom on the first floor. Two car parking spaces included.

THE TARLETON



3 Bed





1 Bath 772 sq.ft.





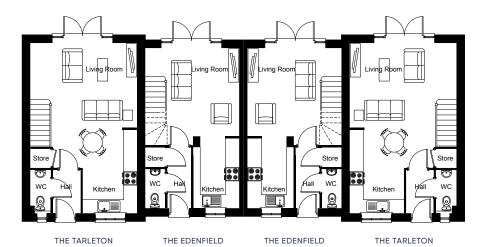


The Edenfield & Tarleton

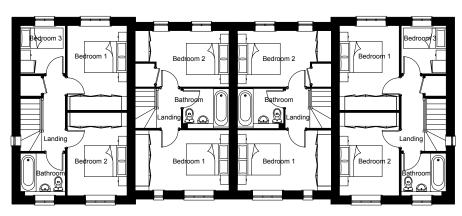
New House Farm, Hatton

2 BEDROOM MID-MEWS & 3 BEDROOM END-MEWS HOMES

GROUND FLOOR



FIRST FLOOR



THE EDENFIELD		636 sq.ft.	THE TARLETON		772 sq.ft.
GROUND FLOOR	Living Room	4.17m (max) x 3.91m 13'6" (max) x 12'8"	GROUND FLOOR	Living Room	4.74m (max) x 3.76m 15'5" (max) x 12'3"
	Kitchen	3.1m x 2.04m 10'1" x 6'6"		Kitchen	3.70m x 2.41m 12'1" x 7'9"
	WC	1.73m x 0.88m 5'6" x 2'8"		WC	1.92m x 0.91m 6'2" x 2'10"
FIRST FLOOR	Bedroom 1	4.17m x 2.68m 13'6"x 8'7"	FIRST FLOOR	Bedroom 1	3.76m x 2.65m 12'3"x 8'7"
	Bedroom 2	4.17m (max) x 2.49m 13'6" (max) x 8'1"		Bedroom 2	3.70m x 2.65m 12'1" x 8'7"
	Bathroom	2.04m x 1.75m 6'6" x 5'7"		Bedroom 3	2.13m x 1.99m 6'9" x 6'5"
				Bathroom	1.99m x 1.88m 6'5" x 6'1"



4 BEDROOM DETACHED HOME

Four bedroom detached family home, open plan kitchen, dining & family room with feature skylight windows and French doors leading to a rear garden. Separate bay fronted living room and home study. Downstairs WC. Four spacious bedrooms, with ensuite to main bedroom. Large family bathroom.





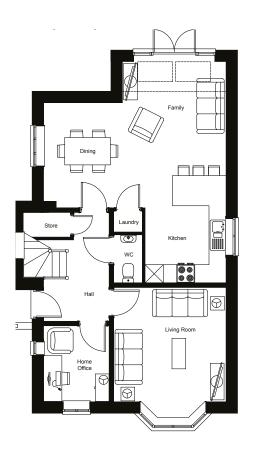








New House Farm, Hatton



GROUND FLOOR

3.74m x 3.67m (plus bay) Living Room

12'3" x 12'0" (plus bay)

Dining Room 3.5m x 2.58m

11'5" x 8'5"

Family 3.74m x 3.4m

12'3" x 11'1"

Kitchen 2.64m x 2.45m

8'7" × 8'0"

Home Office 2.5m x 2.1m

8'2" x 6'10"

WC 1.58m x 0.94m

5'2" x 3'0"



Bedroom 1 3.86m x 3.57m

12'7"x 11'8"

2.25m (max) x 1.6m (max) Ensuite 1

7'4" (max) x 5'3" (max)

Bedroom 2 3.57m x 3.46m

11'8" x 11'4"

Bedroom 3 2.4m x 2.3m

7'10" x 7'6"

Bedroom 4 2.8m x 2.3m

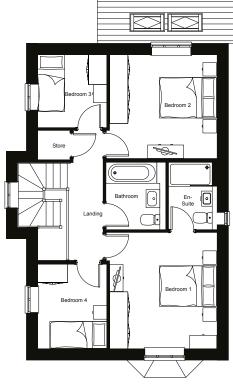
9'2" x 7'6"

2.25m x 1.99m (max) Bathroom

7'4" x 6'5" (max)

Skylight windows

Point of ceiling height change



The Whitegate

4 BEDROOM DETACHED HOME

Four bedroom detached home, contemporary living, kitchen area with French doors leading to the rear garden, feature roof light windows, stylish breakfast bar, separate dining room/ retreat. Four spacious bedrooms, ensuite to main bedroom, family bathroom, downstairs WC, integral garage.





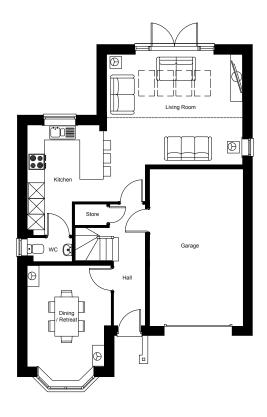








New House Farm, Hatton



GROUND FLOOR

Living Room 5.2m x 4.2m

17'0" x 13'8"

Dining Room/Retreat 3.9m (plus bay) x 3.2m (max)

12'8" (plus bay) x 10'5" (max)

Kitchen $4.2m (max) \times 3.1m$

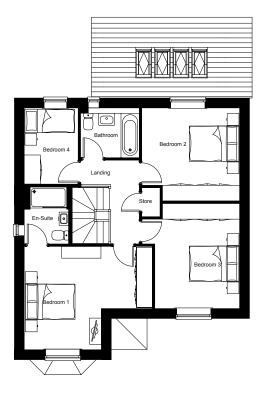
13'7" (max) x 10'2"

WC 1.7m x 0.91m

5'6" x 2'10"

Garage 6.01m x 3.6m

19'7" x 11'8"



FIRST FLOOR

Bedroom 1 4.9m (max) x 3.9m (max)

16'0" (max) x 12'8" (max)

Ensuite 1 2.1m x 1.7m

6'9" x 5'6"

Bedroom 2 3.74m (max) x 3.5m (max)

12'3" (max) x 11'5" (max)

Bedroom 3 4.0m (max) x 3.2m (max)

13'1" (max) x 10'6" (max)

Bedroom 4 2.9m x 2.1m

9'6" x 6'10"

Bathroom 2.2m x 1.9m

7'2" x 6'2"

Skylight windows

Point of ceiling height change

The **Bretherton**







4 BEDROOM DETACHED HOME

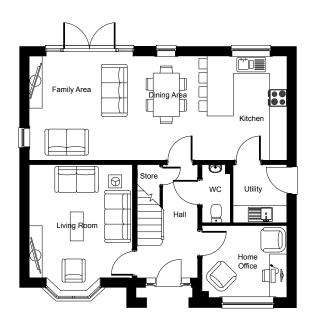
Four bedroom detached home with contemporary family, kitchen and dining area with a stylish breakfast area and feature French doors to the rear garden. Separate living room with bay window, useful utility room and downstairs WC. Four spacious bedrooms with ensuite to main bedroom and bedroom two and large family bathroom. Spacious driveway and detached garage.







New House Farm, Hatton



GROUND FLOOR

Living Room

3.91m (plus bay) x 3.56m
12'8" (plus bay) x 11'7"

Family/ Dining /

Kitchen Area

29'2" x 11'10"

Home Office

2.94m x 2.48m
9'6" x 8'1"

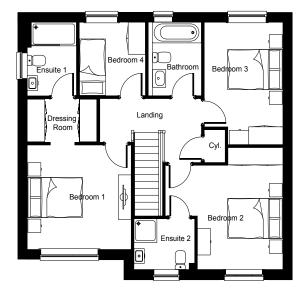
Utility Room

2.01m x 1.87m
6'7" x 6'1"

WC

1.98m x 0.98m

6'5" x 3'2"



FIRST FLOOR

Bedroom 1 $3.6m (max) \times 3.5m$

11'8" (max) x 11'5"

Dressing Room 2.43m x 1.47m

7'9" x 4'8"

Ensuite 1 2.50m x 1.7m

8'2" x 5'6"

Bedroom 2 4.1m (max) x 4.1m (max)

13'5" (max) x 13'5" (max)

Ensuite 2 2.1 m x 1.7m

6'9" x 5'6"

Bedroom 3 4.14m (max) x 2.75m

13'6" (max) x 9'0"

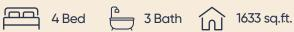
Bedroom 4 2.50m x 2.3m

8'2" x 7'5"

Bathroom 2.50m x 1.9m

8'2" x 6'2"









4 BEDROOM DETACHED HOME

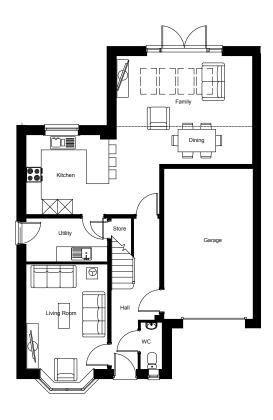
Four bedroom detached home, large contemporary kitchen, dining, family room with access to the rear garden through French doors, feature roof light windows, stylish breakfast area, separate bay fronted living room, useful utility room, downstairs WC. Four spacious bedrooms, ensuites to both the main and second bedroom, family bathroom, ample storage, integral garage.











GROUND FLOOR

Living Room	4.19m (plus bay) x 3.24m

13'9" (plus bay) x 10'7"

Dining Room / Family 5.4m x 4.3m

17'7" x 14'1"

Kitchen 3.3m x 3.2m

10'8" x 10'5"

Utility Room 3.2m x 1.74m

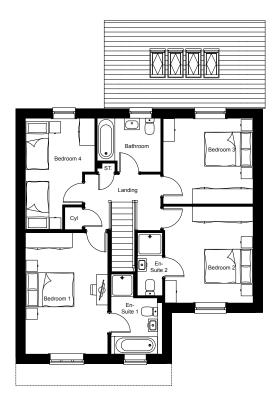
 $10'5'' \times 5'7''$

WC 1.9m x 0.87m

6'2" x 2'10"

Garage 6.0m x 3.55m

19'8" x 11'6"



FIRST FLOOR

Bedroom 1 4.8m x 3.2m

15'7" x 10'5"

Ensuite 1 3.17m (max) x 2.03m (max)

10'4" (max) x 6'6" (max)

Bedroom 2 3.8m x 3.49m

12'5" x 11'5"

Bedroom 3 3.5m x 3.4m

11'5" x 11'1"

Bedroom 4 4.4m (max) x 2.75m (max)

14'4" (max) x 9'0" (max)

Bathroom $2.5m (max) \times 2.13m (max)$

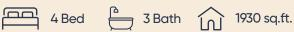
8'2" (max) x 6'9" (max)

Skylight windows

Point of ceiling height change

The Prestbury





4 BEDROOM DETACHED HOME

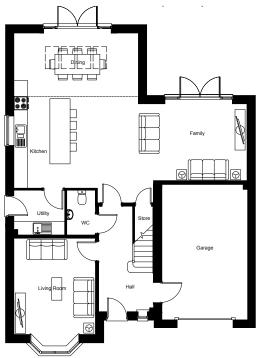
Four bedroom detached family home, open plan kitchen, dining & family room with feature skylight windows and French doors from both the dining room and family room which lead to the rear garden. Downstairs WC and integral garage. Four spacious bedrooms, with ensuite to main bedroom and bedroom two and large family bathroom.

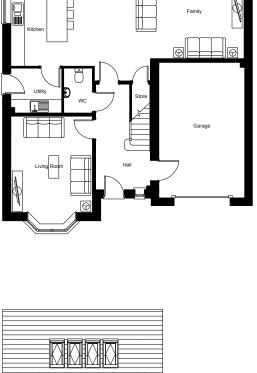






New House Farm, Hatton





GROUND FLOOR

Living Room 4.28m (plus bay) x 3.6m

14'0" (plus bay) x 11'10"

Dining Room 5.5m x 3.1m

18'0" x 10'1"

Family 4.8m x 3.4m

15'7" x 11'1"

Kitchen 5.5m x 3.8m

18'0" x 12'5"

Utility Room 2.3m x 1.99m

7'5" x 6'5"

WC 1.99m x 1.27m

6'5" x 4'1"

6.0m x 3.8m Garage

19'6" x 12'5"

FIRST FLOOR

Bedroom 1 $5.7m (max) \times 3.7m (max)$

18'7" (max) x 12'1" (max)

Ensuite 1 2.4m (max) x 1.6m (max)

7'10" (max) x 5'3" (max)

Bedroom 2 5.26m (max) x 3.8m (max)

17'2" (max) x 12'5" (max)

2.71m (max) x 1.46m (max) Ensuite 2

8'10" (max) x 4'9" (max)

Bedroom 3 3.5m x 3.4m

11'5" x 11'1"

Bedroom 4 3.4m x 2.6m

11'1" x 8'5"

Bathroom 2.3m x 1.9m

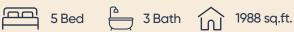
7'5" x 6'2"

Skylight windows

Point of ceiling height change

The Slaidburn





5 BEDROOM DETACHED HOME

Five bedroom detached home with a large family, kitchen and dining area with feature French doors to the rear garden. Separate living room with bay window, useful utility room and downstairs WC. Five spacious bedrooms, main bedroom with ensuite and dressing room, ensuite to bedroom two and large family bathroom. Integral garage.







New House Farm, Hatton



GROUND FLOOR

Living Room 4.79m (plus bay) x 3.42m

15'8" (plus bay) x 11'2"

Dining/ 6.31m (max) x 4.5m

Family Room 20'6" (max) x 14'7"

Kitchen 4.0m x 3.0m

13'1" x 9'8"

Utility Room 1.95m x 1.8m

6'4" x 5'9"

WC 1.8m x 0.9m

5'9" x 2'9"

Garage 5.27m x 6.0m (max)

17'2" x 19'6" (max)



FIRST FLOOR

Bedroom 1 3.55m x 3.41m

11'7" x 11'2"

Dressing Room 2.3m x 2.25m

7'5" x 7'4"

Ensuite 1 2.95m (max) x 1.91m (max)

9'8" (max) x 6'3" (max)

Bedroom 2 3.64m x 3.42m

11'9" x 11'2"

Ensuite 2 2.3m x 1.70m

7'5" x 5'6"

Bedroom 3 3.55m x 3.0m

11'6" x 9'8"

Bedroom 4 3.65m x 3.0m

11'9" x 9'8"

Bedroom 5 4.0m x 2.95m

13'1" x 9'7"

Bathroom 2.59m x 2.14m

8'5" x 7'0"



A touch of country comfort

Introducing New House Farm, from Eccleston Homes. Our latest selection of A-Rated homes designed in a charming farmhouse style.





A-Rated energy efficiency has never looked cooler

We've worked hard to increase energy efficiency through improvements to both the fabric and specification items in the property. Our homes also have improved thermal performance and a *Predicted Energy Assessment of A–Rated (PEA). They're better for the world and better for you too. Think warmer houses but lower bills.







Our homes include



Lower Bills



Reduced Carbon Footprint



Triple Glazed Windows



Solar Panels



Increased Insulation



Energy Efficient appliances



Waste water heat recovery



Two zone central heating system



Cavity Wall Insulation



Hive Smart Heating Thermostats









KITCHENS

- A choice of kitchen units and worktops (choice subject to build stage)
- Bosch stainless steel single multifunctional electric oven
- Bosch stainless steel 4-ring gas hob
- Stainless steel chimney-style recirculating hood
- Stainless steel splashback to hob
- Bosch integrated fridge / freezer
- Co-ordinating worktop upstand
- Stainless steel one and half bowl sink and top lever tap to kitchen (choice subject to build stage)
- Stainless steel single bowl sink and tap to utility room (where applicable)
- Plumbing for washing machine
- Plumbing for dishwasher
- Cutlery tray
- Soft closers to all units and drawers

BATHROOMS & ENSUITES

- White contemporary sanitaryware
- Towel radiators to bathrooms and ensuites
- Chrome taps by Vado
- Electric shaver point to bathrooms and ensuites
- Choice of vanity units to bathrooms and ensuites (choice subject to build stage)
- Choice of ceramic wall tiles by 'Johnson Tiles' (choice subject to build stage)
- Extent of tiling to be: splash-backs above hand-basins in WCs, halfheight ceramic tiling to walls receiving sanitaryware, and full-height ceramic tiling to shower enclosures (where applicable). Choice of two coordinating 'Johnson Tiles' wall tiles in main bathrooms and ensuites to create feature walls. The feature wall is indicated on wall tile drawinas
- Vado thermostatic shower to ensuite
- Vado shower over the bath to main bathroom with shower screen
- Soft close toilet seats

GENERAL

- 10-year warranty (NHBC)
- Hive Active Heating Smart Compatible Thermostat (requires HiveHub, broadband and WiFi)
- Gas central heating two zone system throughout
- Gas combination boilers to: Edenfield, Tarleton, Plumley and Whitegate
- Thermostatically controlled radiators to all rooms except where roomstat fitted
- UPVC triple-glazed windows
- **UPVC** French patio doors
- Acoustic trickle vents to windows
- Black rainwater pipes and gutters
- *Solar panels
- Waste water heat recovery

ELECTRICAL

- Access to Superfast Broadband (Infrastructure by Openreach. Subscription to Broadband services reauired)
- Sky+HD TV aerial point contained within media plate to lounge and family rooms with wiring to loft space (system to be completed by contacting Sky direct)
- Digital TV aerial point contained within media plate to lounge and family room wired to aerial in loft space
- Digital TV aerial point to main bedroom wired to aerial in loft space
- BT socket to lounge contained within media plate
- BT socket to main bedroom
- Downlights to kitchen
- Downlights to bathrooms and ensuites
- Double socket and light to garage
- EV chargers
- USB sockets to living room, kitchen and bedroom one (where applicable)

SAFETY & SECURITY

- Alarm system
- Mains-powered smoke detectors and mains-powered heat detectors
- Window locks to all windows (except upper floor escape windows)
- Multi-point locking systems to front and rear doors
- Guard rails to first floor windows where appropriate

DECORATION

- Smooth-finish ceiling painted white
- All internal woodwork painted gloss white
- All internal walls painted white
- Semi-solid internal doors painted gloss white
- Satin chrome-effect internal ironmongery

EXTERNAL

- Front porch light
- Landscaping to front gardens to approved scheme
- Grey concrete paving to form pathways and patios as shown on external works lavout
- Black tarmac drives with grey concrete edgings
- 1.8m screen fencing to rear gardens, including pedestrian timber gate. See external works layout for exact details and locations
- Steel up-and-over garage doors

OPTIONS

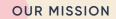
A wide range of optional extras are available. Please see Sales Consultant for prices and full range (all subject to build stage)

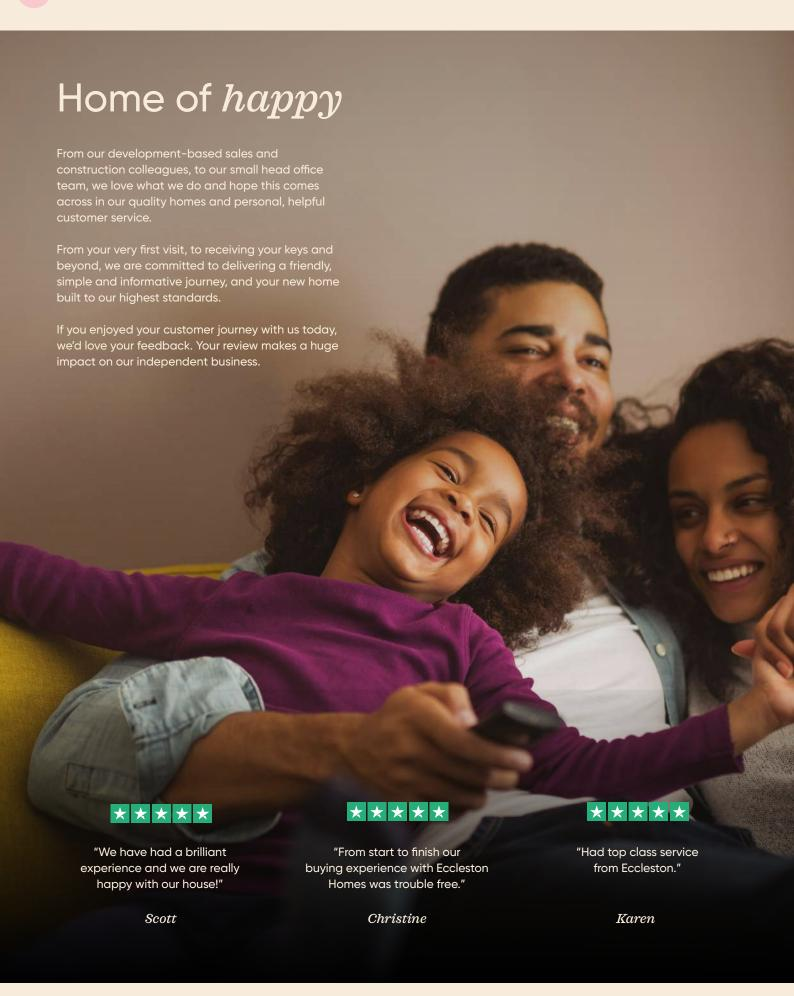
















Reserving your *Eccleston home*

You've found your dream Eccleston home! So what happens next? We sell our new homes in order of the route that we build them and plots are released for sale at various times to follow this route and ahead of them being built.

Homes are sold on a first come, first served basis and purchasers are required to exchange contracts within 6 weeks (42 days) with the appropriate 10% deposit. This usually means that you will need to be either a first time buyer, have your current property sold subject to contract, be a none dependant purchaser, or a cash purchaser.



1. MORTGAGE IN PRINCIPLE

In order to reserve your new home, you'll need a Mortgage in Principle, or Decision in Principle (DIP) from your mortgage provider. Based on basic info such as your income and outgoings, your lender will provide you with a certificate or statement that confirms 'in principle' the amount of money they will lend you.

If you need help sorting a Mortgage in Principle we have access to independent new homes mortgage specialists who are able to provide you with free advice on the range of new homes mortgages available. Please ask your Sales Consultant for further details.

2. PROOF OF IDENTITY

As you're undertaking a financial transaction with us, we'll need to see a copy of your passport (for non-UK citizens also a copy of a valid visa) plus proof of your address – this could be from a recent utility bill or driving license. Your Sales Consultant can provide you with a list of all acceptable forms of proof of address.

RESERVATION FEE

We ask for a £1000 reservation fee to secure your new home. The reservation fee forms part of the overall price of the property and is credited upon Legal Completion.

4. RESERVATION MEETING

To secure your new Eccleston home, we will set up a reservation meeting. It gives us the opportunity to take you through your reservation paperwork, share the technical drawings and run through the finer details about your new home and the buying process. And of course, the most exciting bit, you can sign your formal reservation confirmation documents meaning your dream Eccleston home is off the market! Please allow at least an hour for this meeting, this gives you time to ask any questions you may have too.

Talk to your Sales Consultant for more information.





We all like having choices. And the more, *the better*.

At Eccleston Homes we understand that your vision for your new home is unique. That's why we've created Choices.



KITCHENS



TILING



VANITY UNITS



KITCHEN SURFACES

Everything you need to make your new home *yours*.

Choices gives you that bit more flex in putting your personal stamp on the place. From kitchen spec to tiling, whatever you select will be fully included in the price – simply choose the options that best suit your style and the way you like to live.





Take personalisation to the *next level*...

Our Eccleston Options range brings you the latest design inspiration. From fabulous flooring and lighting to on-trend worktops and high-tech appliance upgrades, simply choose what inspires you, and we'll have it all fitted and ready for when you move in.



BI-FOLD DOORS



FLOORING



VERTICAL RADIATORS



UPGRADED UNITS & WORK SURFACES



CURTAINS & BLINDS



BEDROOM FURNITURE





Ensuring happy customers

To make sure every part of your move goes smoothly, our Customer Care Plan outlines our continued commitment to you, before, during and after the purchase of your new home.

We are dedicated to providing an excellent customer experience and all our policies and procedures are designed to ensure we meet all of the commitments outlined below.

WE WILL:

- Provide you with information on the Consumer Code for home builders.
- Provide you with information on the NHBC warranty.
- Make sure you know who to contact at each stage of the purchase.
- Deal effectively with all your questions.
- Provide you with all the relevant choices and options that may affect your decision.
- Provide you with health and safety advice to reduce the risk of danger to you and your family on site while your property is being built and when in your new home.
- Ensure all our marketing and advertising is clear and accurate.
- Ensure our contract-of-sale terms and conditions are clear and fair.
- Inform you of your cancellation rights.
- Give you reliable information about our warranty provider's cover and any other guarantees from which you may benefit.
- Explain how your deposit is protected.
- Give you reliable information about the timing of construction, legal completion and handover of your new home.



ONCE A COMPLETION DATE IS SET, WE WILL:


- Ensure that the transfer of ownership takes place as scheduled.
- Demonstrate the functions and features of your new home at a pre-arranged time.
- For a two-year period from the purchase of your new home, provide after-sales care, customer services and emergency services. We will also ensure you are aware of all the support we can offer you.
- Our customer commitments do not affect your statutory rights.



How to care for your home

We understand that buying a new home is one of the biggest purchase decisions you'll ever make, which is why all Eccleston Homes come with a full 10 year NHBC (National House Builders Council) structural warranty.

Protected by the 10 year New Home Warranty, your new home is completely covered for any necessary structural repairs from the date of completion, with an independent surveyor team making the final checks on the new home before issuing what is called a 'Build Mark Cover Note' once they are happy that the property is ready to move into. So, while it is unlikely that you will ever have any problems, you can be assured that help is at hand.



POLICY DETAILS

The policy is valid for 10 years and includes two key periods; the first two years of the policy called the '2 year Builder Warranty Period', and next 8 years known as the 'Structural Insurance Period'

2. BUILDER WARRANTY PERIOD

During this first 2 year period Eccleston Homes are responsible for rectifying any defects, you should report any faults to us directly, and in writing, so that we can try to resolve any issues as quickly as possible.

3. NHBC 8 YEAR STRUCTURAL INSURANCE PERIOD

For the balance of the warranty, should you need to make a claim on your policy during this period, you will need to contact the claims team at the NHBC, they will assess your claim and where necessary help you in organising any repair work.

4. CUSTOMER CARE COMMITMENT

When you buy your Eccleston home you can be confident that your new home has benefited from a wealth of building knowledge and experience.

And, as members of the NHBC, the UK's leading home warranty and insurance provider, you'll benefit from their expertise too.

5. CONSUMER CODE

The Consumer Code for Home Builders is an industry led scheme which gives protection and rights to purchasers of new homes. As members you can be assured that you're going to be treated fairly and be fully informed about your purchase at every stage of the home-buying process – whether it's pre-contract, at exchange of contract or during occupation.

6. BUILDMARK

When you purchase an Eccleston home you are covered by our two-year warranty, so should you find that your home has any defects that aren't due to general wear and tear or maintenance issues in this time, we promise to get it sorted for you. After the first two years you're covered by Buildmark, the NHBC's insurance scheme, for a maximum of 10 years after you move into your new home.

